

Human Nectin-4, His Tag, CHO

LDG118PHM **Catalog Number Package** $5~\mu g$ / $20~\mu g$ / $100~\mu g$ / Customized package

For full product information, images and publications, please visit our website.



Specifications

Species of Origin

Human

Affinity Tag

His Tag (C-term)

Purity

>95% as determined by SDS-PAGE analysis.

Activity

Measured by the ability of the immobilized protein to support the adhesion of NIH-3T3 mouse embryonic fibroblast cells. The ED50 for this effect is $< 0.5 \mu g/mL$.

Mycoplasma

Not detected

Expression System

CHO

Storage Buffer

Lyophilized from a 0.2 µm filtered solution of PBS, pH 7.4.

Molecular weight

The protein has a calculated MW of 34.92 kDa. The protein migrates as 18-44 kDa under reducing condition (SDS-PAGE analysis).

Endotoxin Level

<0.1 EU per 1 μ g of the protein by the LAL method.

Form

Lyophilized

Background

Tainan Headquarters

Innovation & Research Center

CLD Center



Background

Nectin-4 is a cell adhesion molecule involved in tumor growth, particularly in breast, lung, and bladder cancers. It serves as a biomarker and therapeutic target in oncology.

Uniprot ID

Q96NY8

Synonyms

Nectin-4, Ig superfamily receptor LNIR, Nectin cell adhesion molecule 4, Poliovirus receptor-related protein 4, Cleaved into: Processed poliovirus receptor-related protein 4

Sequence Note

Gly 32 - Ser 349

Instruction

Reconstitution

It is recommended to reconstitute the lyophilized protein in sterile H_2O to a concentration not less than 0.2 mg/mL and incubate the stock solution for at least 20 min to ensure sufficient re-dissolved.

Stability & Storage

"This product is stable after storage at:

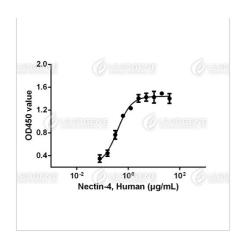
- -20°C for 12 months in lyophilized state from date of receipt.
- -20°C or -80°C for 1 month under sterile conditions after reconstitution.

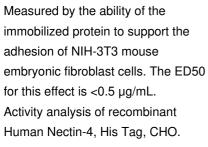
Avoid repeated freeze/thaw cycles."

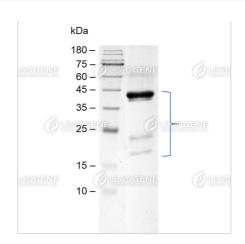
Shipping

The product is shipped with polar packs. Upon receipt, store it immediately at -20°C or lower for long term storage.

Image







SDS-PAGE analysis of recombinant human Nectin4.

Disclaimer: For Research Use or Further Manufacturing Only.